



6th / 7th December 2019

The final ranking of the 2019 UIM F2 World Championship remains provisional, pending result of an appeal currently in process.





2019 UIM F2 World Championship

Overall Classifications

Provisional Results

POS	NUM	DRIVER	NAT	KAUNAS	TØNSBERG	BRINDISI	RIBADOURO	ABU	POINTS
1	35	Rashed Al Qemzi	UAE	20	15	20	20	20	95
2	45	Duarte Benavente	POR	4	12	7	15	15	53
3	6	Ola Pettersson	SWE	5	2	15	12	DNF	34
4	17	Ferdinand Zandbergen	NL	12	9	4	9	DNF	34
5	19	Stefan Hagin	GER	0	20	DNF	DNF	12	32
6	54	Daniel Segenmark	SWE	15	DSQ	5	DNF		20
7	11	Bimba Sjöholm	SWE	-	DNF	12	DNF		12
8	95	Kalle Viippo	FIN	-	- 1		3	9	12
9	77	Tobias Munthe-Kaas	NOR	2	DSQ	9	DNF	DNF	11
10	9	Mette Bjerknæs	NOR	0		3	5	3	11
11	41	Edgaras Riabko	LT	-	3	DNF	7	DSQ(a)	10
12	8	Brent Dillard	USA	9	DNF	0	DNF		9
13	3	Owen Jelf	GBR	7	1	1	DNF	DNF	9
14	4	Ahmad Al Fahim	UAE	-	0	0	4	5	9
15	36	Rashed Al Tayer	UAE	0	7	DSQ	DNF		7
16	37	Héctor Sanz	SPA	0	5	DNF	0	2	7
17	51	Uvis Slakteris	LAT	0		and states		7	7
18	71	Nikita Lijcs	LAT	1				4	5
19	10	Oskar Samuelsson	SWE	0	4	DNF	DNF		4
20	20	Konstantin Ustinov	RUS	3	0				3
21	27	Mansoor Al Mansoori	UAE	0	0	-	2	1	3
22	2	Johan Österberg	SWE	0	-	2	DNF	DNF	2
23	40	Steve Hoult	GRB				1	DNS	1
-	44	Philippe Tourre	FRA	0	DNF		0		0
-	5	Rupert Temper	AT	0	0	-			0
-	96	Nick Bisterfeld	GER	-	-				0
-	12	Mike Szymura	GER	-					0
-	85	Luca Fornasarig	ITA			-			0
-	74	Giacomo Sacchi	MC			-			0
-	57	Paolo Longhi	ITA			-			0
-	7	Frode Sundsdal	NOR		-			0	0
-	63	Lars Erik Andresen	NOR					0	0

PACE DIRECTON





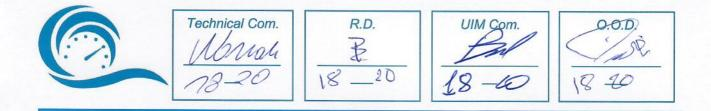
5th - 7th December 2019

Race Classification

Provisional Results

POSIT	NUM	DRIVER	BOAT	NAT	LAPS	TIME RACE	POINTS
1	35	Rashed Al Qemzi	DAC	UAE	44	00:45:27:34	20
2	45	Duarte Benavente	Moore	POR	44	00:45:31:97	15
3	19	Stefan Hagin	DAC	GER	44	00:45:44:03	12
4	95	Kalle Viippo	Molgaard	FIN	43	00:45:46:90	9
5	51	Uvis Slakteris	Molgaard	LAT	43	00:45:50:69	7
6	4	Ahmad Al Fahim	Victory	UAE	43	00:45:56:94	5
7	71	Nikita Lijcs	ASV	LAT	43	00:46:14:37	4
8	9	Mette Bjerknæs	Moore	NOR	42	00:45:59:09	3
9	37	Héctor Sanz	DAC	SPA	42	00:46:00:94	2
10	27	Mansoor Al Mansoori	Victory	UAE	42	00:46:02:00	1
11	7	Frode Sundsdal	DAC	NOR	41	00:46:09:15	0
12	63	Lars Erik Andresen	DAC	NOR	37	00:46:18:47	0
13	6	Ola Pettersson	BaBa	SWE	38	00:40:37:06	DNF
14	17	Ferdinand Zandbergen	BaBa	NL	35	00:37:45:06	DNF
15	77	Tobias Munthe-Kaas	BaBa	NOR	29	00:29:06:61	DNF
16	2	Johan Österberg	Molgaard	SWE	24	00:22:54:11	DNF
17	3	Owen Jelf	BaBa	GBR	8	00:07:46:25	DNF
18	41	Edgaras Riabko	DAC	LT	44	00:45:42:62	DSQ(a)
19	40	Steve Hoult	Molgaard	GBR	0		DNS

Legend: DNF - Did Not Finish; DNS - Did Not Start; DSQ – Disqualified (a) – Formula 2 Rules: 8.2.2








5th - 7th December 2019

Free Practice 1

Num	Name	Best	Avg. Speed
35	Rashed Al Qemzi	00:00:45:25	154,3
77	Tobias Munthe-Kaas	00:00:45:53	153,4
45	Duarte Benavente	00:00:45:90	152,2
З	Owen Jelf	00:00:46:46	150,3
51	Uvis Slakteris	00:00:46:52	150,1
17	Ferdinand Zandbergen	00:00:46:87	149,0
41	Edgaras Riabko	00:00:46:96	148,7
37	Héctor Sanz	00:00:47:37	147,4
19	Stefan Hagin	00:00:47:53	146,9
4	Ahmad Al Fahim	00:00:47:57	146,8
71	Nikita Lijcs	00:00:47:97	145,6
0 7	Frode Sundsdal	00:00:48:20	144,9
27	Mansoor Al Mansoori	00:00:48:38	144,4
95	Kalle Viippo	00:00:48:41	144,3
2	Johan Österberg	00:00:48:88	142,9
40	Steve Hoult	00:00:50:00	139,7
9	Mette Bjerknæs	00:00:50:85	137,3
63	Lars Erik Andresen	00:21:47:39	5,3
6	Ola Pettersson		








5th - 7th December 2019

FREE PRACTICE 2 - ABU DHABI

P	OSIT	NUM	DRIVER	NAT	BOAT	LAPS	BEST LAP	AT S	SPEED Km/h
	1	77	Tobias Munthe-Kaas	NOR	BaBa	33	00:45:63	32	153,1
	2	35	Rashed Al Qemzi	UAE	DAC	29	00:45:75	4	152,7
	3	45	Duarte Benavente	POR	Moore	27	00:46:09	19	151,5
	4	3	Owen Jelf	GBR	BaBa	37	00:46:62	36	149,8
	5	51	Uvis Slakteris	LAT	Molgaard	35	00:47:25	34	147,8
	6	9	Mette Bjerknæs	NOR	Moore	6	00:47:63	4	146,6
	7	4	Ahmad Al Fahim	UAE	Victory	38	00:47:81	3	146,1
	8	17	Ferdinand Zandbergen	NL	BaBa	20	00:47:91	7	145,8
	9	41	Edgaras Riabko	LT	DAC	37	00:47:93	26	145,7
	10	19	Stefan Hagin	GER	Molgaard	36	00:47:94	36	145,7
	11	2	Johan Österberg	SWE	Molgaard	48	00:48:09	43	145,2
	12	71	Nikita Lijcs	LAT	ASV	9	00:48:09	8	145,2
	13	37	Héctor Sanz	SPA	DAC	40	00:48:16	39	145,0
	14	6	Ola Pettersson	SWE	BaBa	25	00:48:40	5	144,3
	15	95	Kalle Viippo	FIN	Molgaard	24	00:48:50	5	144,0
	16	27	Mansoor Al Mansoori	UAE	Victory	19	00:49:15	16	142,1
	17	7	Frode Sundsdal	NOR	DAC	24	00:49:25	21	141,8
	18	40	Steve Hoult	GBR	Molgaard	18	00:49:37	8	141,5
	19	63	Lars Erik Andresen	NOR	DAC	40	00:51:25	25	136,3







5th - 7th December 2019

POSIT	NUM	DRIVER	NAT	TEAM	BEST LAP	SESSION
1	35	Rashed Al Qemzi	UAE	Abu Dhabi	00:45:13	3
2	45	Duarte Benavente	POR	Atlantic Team	00:45:59	3
3	3	Owen Jelf	GBR	Owen Jelf Racing	00:45:75	3
4	77	Tobias Munthe-Kaas	NOR	Stromoy Racing	00:46:03	3
5	19	Stefan Hagin	GER	Rowe Powerboat	00:46:56	3
6	41	Edgaras Riabko	LT	F2 Hegelmannn LT	00:46:75	3
7	6	Ola Pettersson	SWE	Skåne Racing Team	00:46:94	3
8	17	Ferdinand Zandbergen	NL	Sharjah Racing	00:47:57	3
9	95	Kalle Viippo	FIN	Kalle Viippo Racing	00:47:91	3
10	4	Ahmad Al Fahim	UAE	Victoy	00:51:53	3
11	71	Nikita Lijcs	LAT	Formula Racing	00:48:70	2
12	2	Johan Österberg	SWE	Team AJO	00:49:39	2
13	51	Uvis Slakteris	LAT	Riga Powerboat Team	00:49:55	2
14	27	Mansoor Al Mansoori	UAE	Victory Team	00:49:59	2
15	37	Héctor Sanz	SPA	Icar Nautica Racing	00:49:75	2
16	7	Frode Sundsdal	NOR	Sundsdal Racing	00:50:03	1
17	9	Mette Bjerknæs	NOR	MBR	00:50:16	1
18	40	Steve Hoult	GBR	WNT	00:51:03	1
19	63	Lars Erik Andresen	NOR	Team Alfadykk	00:51:03	1

QUALIFYING REPORT - ABU DHABI

